### 3391 - Sella 2 - STWB

Code: 330810-39





Disano's new products fully meet the primary objectives of modern lighting systems in urban spaces and smart cities, which require to improve energy efficiency and decrease

running costs. With a long With a long lifespan and extremely low maintenance requirements, Disano luminaires can guarantee these results in both its new products and in its upgraded ones.

Investing in technologically advanced lighting products means improving the quality of our life and contributes to creating a more sustainable society.

The Sella range of street lighting fixtures, made with the best Italian design, was manufactured with this in mind.

Designed to fit the new light sources and for the latest light management and control systems.

Its die-cast aluminium housing is equipped with specially designed cooling fins for heat dissipation that allow the LEDs to

work in the best way possible.

The many different light distributions best meet the requirements imposed by urban lighting regulations and allow designers to find the perfect solution for any given space.

Sella is equipped with a special control system that

automatically reduces the current in the event of an abnormal temperature rise, and is also equipped with a protection rating in accordance with EN 60598-1 standards to protect the LED module against electrostatic overvoltage.

Moreover, its EN 61547 surge protector is designed to protect

the LED module and its power supply unit.
The Sella range also features an optical system in aluminum, silver-coated powder (99.99%) using physical vapour deposition (PVD), guaranteeing perfect lighting performance over time. The modularity of the optical design, the special solutions adopted for the electronic circuits and the control of the working temperatures of the electronic components make this family a professional, flexible and reliable product, capable of guaranteeing enormous application benefits in the various instabilities and triangle triangle.

installation solutions.

The possibility to choose the LED driving current allows the right amount of power to be available for specific project conditions

The whole range can be equipped with adjustable dimming and a stand-alone system that reduces the luminous flux during the

Each individual luminaire can be monitored through a technologically advanced control, management and diagnostic unit via a powerline remote control or wireless systems.

| aisano 🍑 |          |
|----------|----------|
|          | aisano 🔸 |

| GENERAL | INFORMATION |
|---------|-------------|
|---------|-------------|

| Article     | 3391 - Sella 2 - STWB |                       |
|-------------|-----------------------|-----------------------|
| Code        | 330810-39             |                       |
|             |                       | DIMENSIONS AND WEIGHT |
| Length (mm) | 803 mm                |                       |
| Width (mm)  | 330 mm                |                       |
| Height (mm) | 198 mm                |                       |
| Weight (Kg) | 11.4 kg               |                       |

#### INSTALLATION

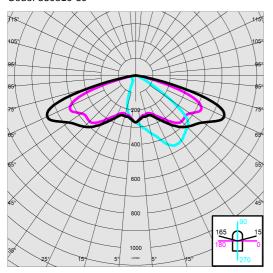
| Diameter (Ø) of pole connector (mm) | 42-76 mm                   |
|-------------------------------------|----------------------------|
| Surface exposed to wind (mm)        | L 106000 mm², F 246000 mm² |

### **ELECTRICAL CHARACTERISTICS AND CONTROLS**

| Voltage type                           | AC         |
|--|------------|
| Min Voltage (V)                        | 220 V      |
| Max Voltage (V)                        | 240 V      |
| Min Frequency (Hz)                     | 50 Hz      |
| Max Frequency (Hz)                     | 60 Hz      |
| Frequency (Hz)                         | 50 Hz      |
| Wiring name                            | CLD        |
| Power factor                           | ≥0.92      |
| Rated Current                          | 640 mA     |
| Surge protector (common)<br>(EN 61547) | 6 kV, 8 kV |
| Insulation class                       | Class II   |
| Controllability                        | None       |

## 3391 - Sella 2 - STWB

Code: 330810-39





| Lighting source               | LED  |
|-------------------------------|--|
| CRI                           | 70   |
| Luminous flux (output) (lm)   | 21865 lm   |
| Power absorption (total) (W)  | 154 W  |
| ССТ                           | 3000 K   |
| Luminous efficacy (lm/W)      | 142 lm/W   |
| Low Flicker                   | luminaire with very low flicker: evenly distributed light for greater visual safety. |
| LED flux maintenance          | 100000 hr, L 80, B 10  |
|                               | MECHANICAL CHARACTERISTICS   |
| Impact resistance rating (IK) | IK09   |
| IP                            | 66   |



PHOTOMETRIC DATA

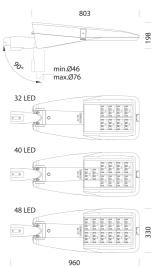
Ambient temperature - min

Ambient temperature - max

-30 °C

50 °C

Code: 330810-39



# MATERIALS AND COLOURS

| Housing                        | in die-cast aluminium and designed with a very small surface exposed to wind. Cooling fins integrated in the cover.   |
|--------------------------------|---|
| Optics                         | aluminium coated with very high purity (99.99%) silver using physical vapour deposition (PVD).  |
| Diffuser                       | extra-clear, tempered glass, 4 mm thick, resistant to thermal shock and impact (UNI-EN 12150-1:2001).   |
| Heat sink                      | the heat sink is designed and made to allow the LEDs to operate at temperatures capable of ensuring excellent performance/output and long service life.   |
| Pole connection                | in die-cast aluminium for poles with a diameter between min. 42 mm and max. 76 mm, adjustable from 0° to 20° for side-mount applications; and from 0° to 20° for top-mount applications. Tilt pitch $5^\circ$ .   |
| Coating                        | the fully automated powder-coating cycle involves a polyester-based, salt-<br>spray corrosion-resistant and UV-stabilised paint., resistance to 2000<br>hours of exposure to salty fog in compliance with Standard ASTM B 117<br>and exposure to UV rays in compliance with ASTM G 154.<br>Grey = RAL 9006<br>Anthracite = RAL 7021 |
| Special coating (UPON REQUEST) | Upon request: protective coating recommended for marine environments within 5 km (3 miles) of the sea.  |
| Colour                         | Anthracite  |
| Equipment                      | <ul> <li>selector switch.</li> <li>waterproof connector for quick installation with no need to open the fixture.</li> <li>anti-condensation valve.</li> <li>temperature controller with auto-reset.</li> <li>EN 61547 compliant surge protection.</li> <li>CLD PROG built-in functions.</li> </ul>                                  |

## DOWNLOAD

| MOUNTS | , |
|--------|---|
|--------|---|

AssemblyInstructions sella 09-22.pdf

## **DESIGNS**

BIM 3391 Sella2 - STWB - 05-24.zip

TechnicalDrawing 3390-3391.dxf



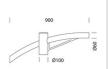
## STANDARDS AND COMPLIANCE

| Photobiological safety class | RG0 Ethr   |
|------------------------------|--|
| Markings and tests           | CE, ENEC   |
| Reference standards          | EN60598-1. With degree of protection according to EN60529. Registered Design DM/100271.  |
| Laboratory Tests             | compliant with third-party certified vibration tests pursuant to ANSI C136.31: Street Lighting - Luminaire Vibration. Test level: 3.0G Level 2 for bridge/overpass applications. |
| Energy Label                 | Е  |
|                              | GEAR   |
| Upon request                 | protection of up to 10KV.  |
|                              | WARRANTY   |
| After sales warranty         | 5 yr   |
|                              |  |

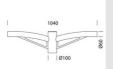


# 3391 - Sella 2 - STWB

Code: 330810-39



504 Single arm



508 Double arm



1491 Pole to be buried



1493 Pole with base



1477 Urban Pole - with base



1478 Urban Pole to be buried



1508 Fluted pole ø 120 with base



1509 Fluted pole ø 120

