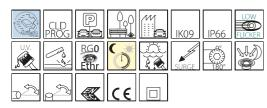
Code: 340260-00





The range of street luminaires has been considerably expanded with the introduction of new fixtures with different light distributions to better meet urban lighting needs and to allow lighting designers to adjust to any setting. Stelvio and Mini Stelvio represent the latest generation of

Stelvio and Mini Stelvio represent the latest generation of streetlights, designed to fit new bulbs and modern lighting management and control systems.

The die-cast aluminium housing with aerodynamic profile is made to minimise wind resistance and features cooling fins to allow heat dissipation and optimal LED operation.

allow heat dissipation and optimal LED operation. Stelvio and Mini Stelvio are also equipped with an anticondensation valve and a control system that automatically reduces the current in the event of abnormal temperature rise. These features ensure long service life.

The whole range includes dimming options. Moreover, there is a stand-alone system that reduces the luminous flux at night.

Each individual lighting fixture can be monitored via a sophisticated control, management and diagnostic system. This is a system that can be operated remotely via power line corriging a windows.

carrier or wireless. Stelvio and Mini Stelvio are products with a simple, linear design, with IP66 rating, in full compliance with lighting pollution standards and ENEC regulations.

Available in street, cycle and asymmetric optic versions. 350maA and 700mA power supply.

A controller is built into the luminaire to monitor the luminaires operating parameters. The system also records data regarding the off-on times, the

The system also records data regarding the off-on times, the hours of LED use, and the total energy consumed by the system.

It is also possible to receive information regarding the supply voltage, current and power used, and the working temperature of the LEDs.

In the event of luminaire failures or anomalies, the system immediately sends the control station the data regarding the system and the luminaire that generated the failure.

It is possible to choose the driving current of the LEDs to ensure that the appropriate power is always available for any given design condition.

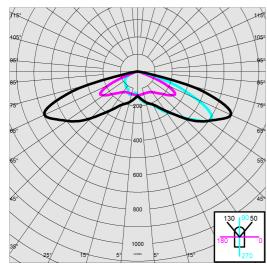


		GENERAL INFORMATION
Article	3374 - Stelvio - high performance - large are	eas
Code	340260-00	
		DIMENSIONS AND WEIGHT
Length (mm)	650 mm	
Width (mm)	360 mm	
Height (mm)	156 mm	
Weight (Kg)	10.5 kg	
		INSTALLATION
Diameter (Ø) of pole connector (mm)	60-63 mm	
Surface exposed to wind (mm)	L 22900 mm², F 47000 mm²	
		CTERISTICS AND CONTROLS
Voltage type	AC	
Min Voltage (V)	220 V	
Max Voltage (V)	240 V	
Min Frequency (Hz)	50 Hz	
Max Frequency (Hz)	60 Hz	
Frequency (Hz)	50 Hz	
Wiring name	CLD	
Power factor	≥0.9	

Power factor	≥0.9
Surge protector (common) (EN 61547)	6 kV, 10 kV
Insulation class	Class II
Controllability	None



### Code: 340260-00



圓鰹		迴
銎	Δ¥	É
遨		Ŵ
<u>o</u> k	99.	9

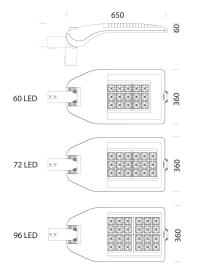
Distribution type	Asymmetric
Lighting source	LED
CRI	≥70
Luminous flux (output) (Im)	16348 lm
Power absorption (total) (W)	127 W
ССТ	4000 K
Luminous efficacy (lm/W)	129 lm/W
Low Flicker	luminaire with very low flicker: evenly distributed light for greater visual safety.
LED flux maintenance	80000 hr, L 80, B 20
	MECHANICAL CHARACTERISTICS
Impact resistance rating (IK)	IK09
IP	66
Ambient temperature - min	-30 °C
Ambient temperature - max	40 °C



Please contact the Consulting and Design Centre for any technical information. The reported luminous flux is the flux emitted by the light source with a tolerance of ± 10% compared to the indicated value. The total wattage absorbed by the system will not exceed 10% of the reported value. Technical lighting data may be subject to changes and improvements due to the fast evolution of the technology. Monday, December 23, 2024

PHOTOMETRIC DATA

#### Code: 340260-00



DOWNLOAD

#### MOUNTS

AssemblyInstructions stelvio - ministelvio 07-21.pdf

#### DESIGNS

BIM 3374 Stelvio - HP.zip

TechnicalDrawing 3370 3374.dxf

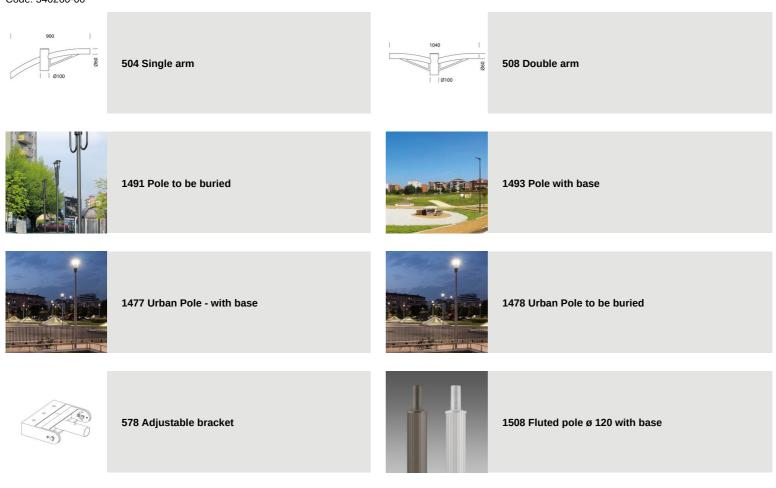


	MATERIALS AND COLOURS	
Housing	in die-cast aluminium and designed with a very small surface exposed to wind. Cooling fins integrated in the cover.	
Optics	in high-performance PMMA resistent to high temperatures and UV rays. Flow recuperators in polycarbonate.	
Diffuser	extra-clear, tempered glass, 4 mm thick, resistant to thermal shock and impact (UNI-EN 12150-1:2001).	
Heat sink	the heat sink is designed and made to allow the LEDs to operate at temperatures capable of ensuring excellent performance/output and long service life.	
Pole connection	in die-cast aluminium with clamps for fastening the fixture at different angles. Adjustable from 0° to 15° for side-mount applications; and from 0° to 10° for top-mount applications. Tilt pitch 5°. Suitable for 63-60 mm diameter poles.	
Coating	the fully automated powder-coating cycle involves a polyester-based, salt- spray corrosion-resistant and UV-stabilised paint.	
Special coating (UPON REQUEST)	Upon request: protective coating recommended for marine environments within 5 km (3 miles) of the sea.	
Colour	Anthracite	
Equipment	<ul> <li>selector switch.</li> <li>waterproof connector for quick installation with no need to open the fixture</li> <li>anti-condensation valve.</li> <li>temperature controller with auto-reset.</li> <li>EN 61547 compliant surge protection.</li> <li>ADVANCED PROG built-in functions.</li> </ul>	
	STANDARDS AND COMPLIANCE	
Photobiological safety class	RG0 Ethr	
Markings and tests	CE, ENEC	
Reference standards	EN60598-1. They have a degree of protection according to the EN60529 standard.	
Laboratory Tests	compliant with third-party certified vibration tests pursuant to ANSI C136.31: Street Lighting - Luminaire Vibration. Test level: 3.0G Level 2 for bridge/overpass applications.	
Energy Label	C	
	GEAR	
Upon request	protection of up to 10KV.	
	WARRANTY	
After sales warranty	5 yr	



Please contact the Consulting and Design Centre for any technical information. The reported luminous flux is the flux emitted by the light source with a tolerance of ± 10% compared to the indicated value. The total wattage absorbed by the system will not exceed 10% of the reported value. Technical lighting data may be subject to changes and improvements due to the fast evolution of the technology. Monday, December 23, 2024

Code: 340260-00





1509 Fluted pole ø 120



Please contact the Consulting and Design Centre for any technical information. The reported luminous flux is the flux emitted by the light source with a tolerance of ± 10% compared to the indicated value. The total wattage absorbed by the system will not exceed 10% of the reported value. Technical lighting data may be subject to changes and improvements due to the fast evolution of the technology. Monday, December 23, 2024