Code: 414244-00

CLD					IP66	IK08
RG0	U.V.	Ag /	CE			



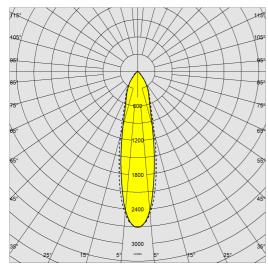
The excellent performance of this luminaire in terms of energy saving and luminous efficiency is accompanied by a long service life, with IP66 protection for outdoor installations. It is a full-range product to meet all lighting design requirements.



	GENERAL INFORMATION			
Article	1768 - Sicura - FS symmetric LED			
Code	414244-00			
	DIMENSIONS AND WEIGHT			
Length (mm)	1495 mm			
Width (mm)	70 mm			
Height (mm)	90 mm			
Weight (Kg)	6.6 kg			
	INSTALLATIO			
Surface exposed to wind (mm)	L 100000 mm², F 130000 mm²			
	ELECTRICAL CHARACTERISTICS AND CONTROLS			
Voltage type	AC			
Min Voltage (V)	220 V			
Max Voltage (V)	240 V			
Min Frequency (Hz)	50 Hz			
Max Frequency (Hz)	60 Hz			
Frequency (Hz)	50 Hz			
Wiring name	CLD			
Power factor	≥0.9			
Insulation class	Class II			
Controllability	None			



Code: 414244-00



回認識認證	
1944 E 9	5
20036	
	ų.
回新建設在設	ы

Distribution type	Symmetric narrow beam		
Lighting source	LED		
CRI	≥80		
Luminous flux (output) (Im)	7329 lm		
Power absorption (total) (W)	54 W		
ССТ	4000 K		
Luminous efficacy (Im/W)	136 lm/W		
Low Flicker	luminaire with very low flicker: evenly distributed light for greater visual safety.		
Beam angle	30 °		
LED flux maintenance	80000 hr, L 80, B 20		
	MECHANICAL CHARACTERISTICS		
Impact resistance rating (IK)	IK08		

ſ	F				
		illun	ninaz	cione	

Please contact the Consulting and Design Centre for any technical information. The reported luminous flux is the flux emitted by the light source with a tolerance of ± 10% compared to the indicated value. The total wattage absorbed by the system will not exceed 10% of the reported value. Technical lighting data may be subject to changes and improvements due to the fast evolution of the technology. Saturday, December 21, 2024

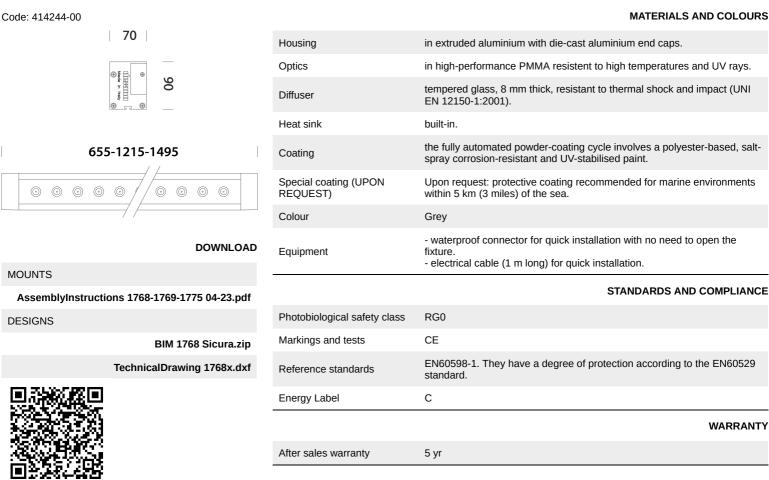
Ambient temperature - min

Ambient temperature - max

-30 °C

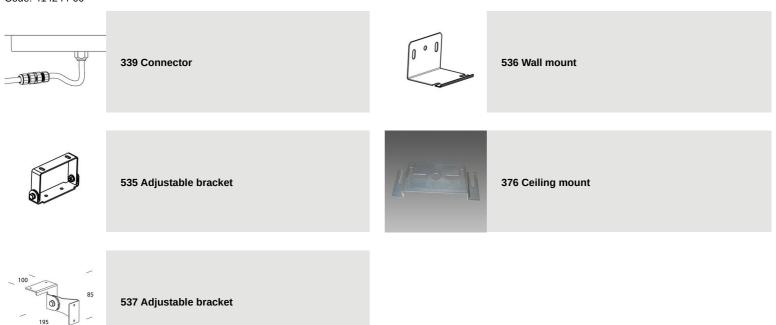
40 °C

PHOTOMETRIC DATA





Code: 414244-00





Please contact the Consulting and Design Centre for any technical information. The reported luminous flux is the flux emitted by the light source with a tolerance of ± 10% compared to the indicated value. The total wattage absorbed by the system will not exceed 10% of the reported value. Technical lighting data may be subject to changes and improvements due to the fast evolution of the technology. Saturday, December 21, 2024